German Hodgkin Study Group Deutsche Hodgkin Studiengruppe



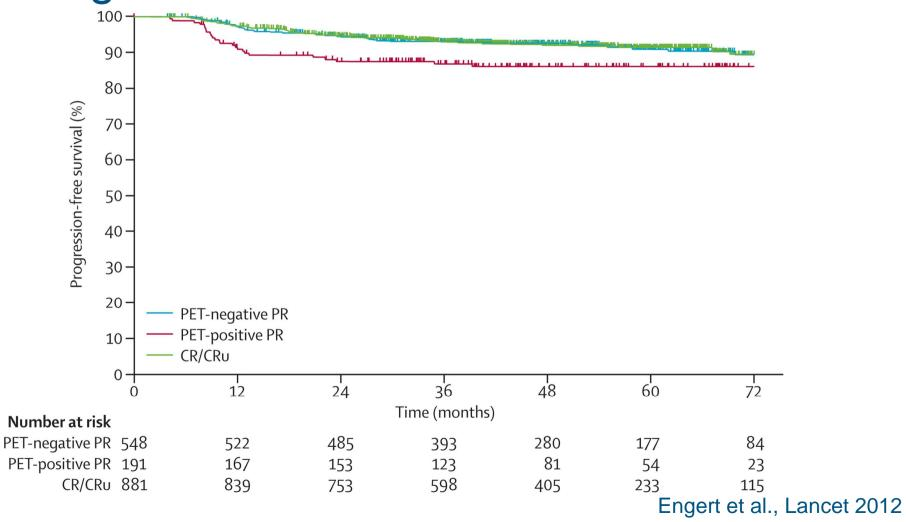
PET and Hodgkin Lymphoma

Carsten Kobe University Hospital of Cologne Department for Nuclear Medicine

Menton 2012

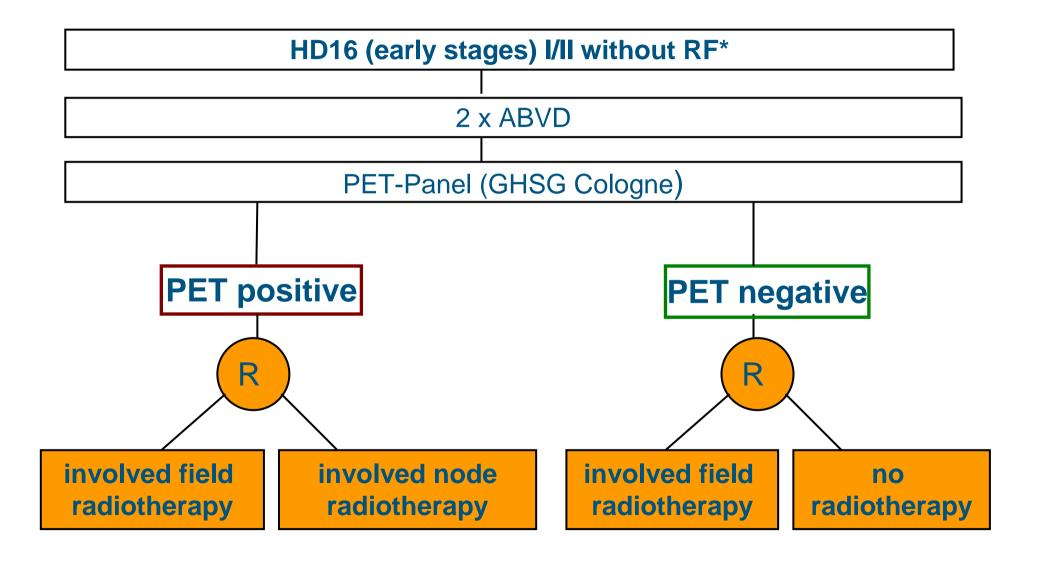


Progression-free survival





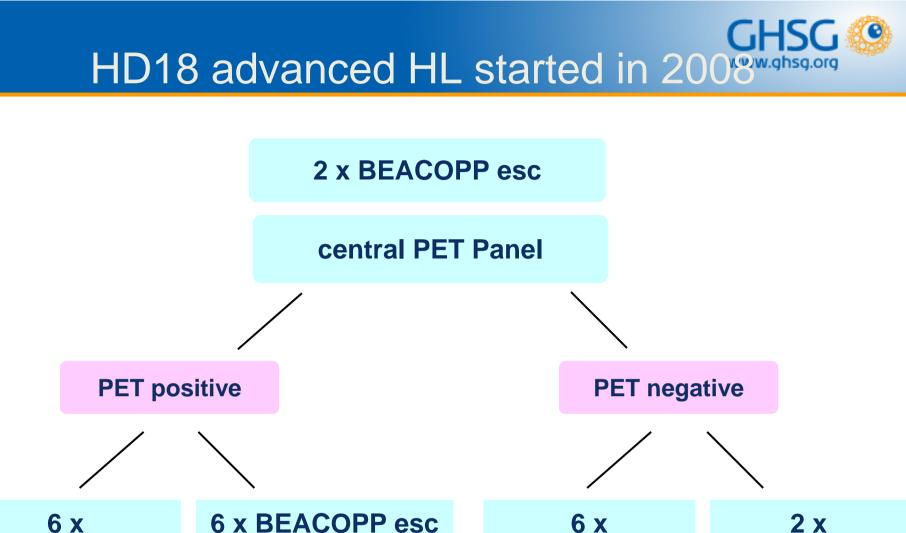




"Deauville" Score



	Tag Monat Jahr
Studie: HD 16 HD 18 HD 18	Bogen-ID: Case-ID:
PET - 2 (nach 2 Kursen)	PET - 8 (nach 8 Kursen)
bitte unbedingt alle Lokalisationen mit folgendem Z 0 = PET negativ 3 = PET positiv 4 = unklar (Begründung bei Bemerk	nahme 2 = PET pos. mit geringer FDG-Aufnahme
SUV max./ andere Einheit 1 Waldeyer Bing 2 hochzer./nuoh./subn. 5 zervikal 7a supraktav. 7b Intraktav. 1 Intraktav. 2 Intreaktav. 2 Intraktav. 2 Intraktav. 2 In	SUV max./ andere Einheit Links: U Valdeyor Ping Valdeyor Alag Valdeyor Alag V



6 x BEACOPP esc 6 x **BEACOPP** esc

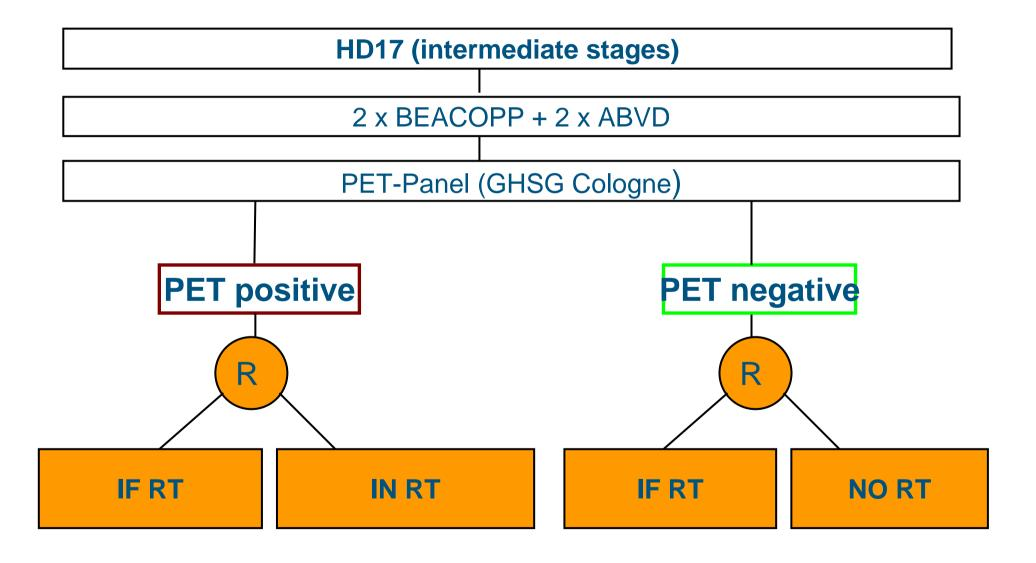
Radiotherapy PET positive PR

BEACOPP esc BEACOPP esc

+ Rituximab











PET interpretation has a high concordance after chemotherapy

HD16, HD17 and HD18 recruitment ongoing!

German Hodgkin Study Group Deutsche Hodgkin Studiengruppe



Thank you for your attention!