6th International Workshop on PET in Lymphoma Palais de l'Europe. Menton, France September 20 -21, 2016

Ongoing PET oriented trials



Stefano Luminari, MD

Hematology, ASMN IRCCS Hospital Reggio Emilia Università di Modena e Reggio Emilia, Reggio Emilia, Italy

PET-based clinical trials from FIL

Disease	Stage	Patients N°	Trial	Site	Central review	PET adapte d	status
HL	IIB	96/96	DDABVD	Italy	Yes	No	Closed
HL	IIB-IV	773/773	HD0607	Italy	Yes	Yes	Closed
HL	IIB-IV	512/512	HD0801/2	Italy	Yes	Yes	Closed
DLBCL	I-IV	0/90	GALILEO	Italy	Yes	No	Opening
DLBCL	II-IV	70/110	DLCL-10	Italy	Yes	Yes	Open
PMBCL	1-11	276/720	IELSG-37	World	Yes	Yes	Open
FL	II-IV	600/600	FOLL 12	Italy	Yes	Yes	Open

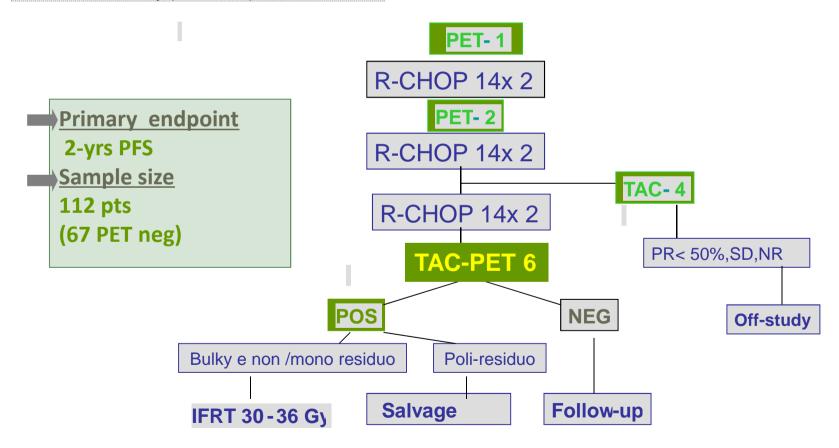






- ■DLBCL, FL grade IIIB, DLBCL T-cell rich
- ■18-70 aa
- ■aaIPI=1 +/- bulky
- ■aaIPI=0 + bulky (> 7,5 cm)

Prospective, multicentre phase II study with R-CHOP- 14 & consolidation PET— oriented radiotherapy in DLBCL patients with low risk profile according to ageadjusted IPI (0 with bulky or 1)



PI: MG Cabras, M Balzarotti - Coordinating Center: Cagliari



DLCL 10 – status on 31/08/2016

Authorized sites	40		
Planned accrual	112		
Current accrual	70		
1° patient entered	02/01/2012		

Pts registered	PET submitted for review	PET evaluated by reviewers so far	PET negative (5PS 1-2)	PET positive (5PS 3-5)
70	55	55	42	13



FOLL12

A multicenter, phase III, randomized study to evaluate the efficacy of a response-adapted strategy to define maintenance after standard chemoimmunotherapy in patients with advanced-stage Follicular Lymphoma

EUDRACT NUMBER 2012-003170-60

STUDY COORDINATORS Maura Brugiatelli Massimo Federico



BACKGROUND AND RATIONALE

The standard treatment for patients with FL: initial therapy with R-CHOP combination followed by two-year maintenance with R.



Is this approach really needed for all patients with FL or some of them could benefit from a reduced intensity treatment achieving the same results in terms of outcome and survival?

This question is of particular interest for newly diagnosed patients for whom maintenance does not affect OS.



PRIMARY OBJECTIVE

Evaluate whether

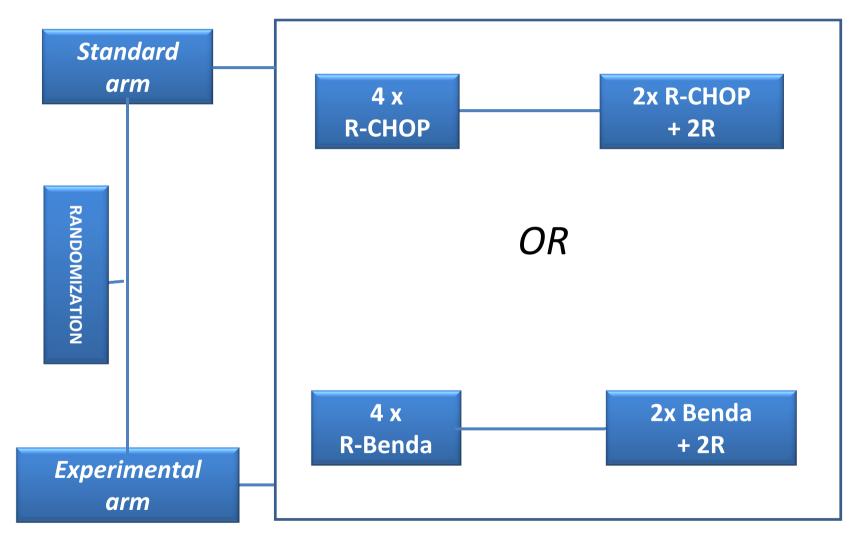


a **PET** and **MRD** response-based maintenance therapy is more effective in terms of PFS than a standard maintenance therapy with R in patients with untreated, advanced FL



Induction therapy

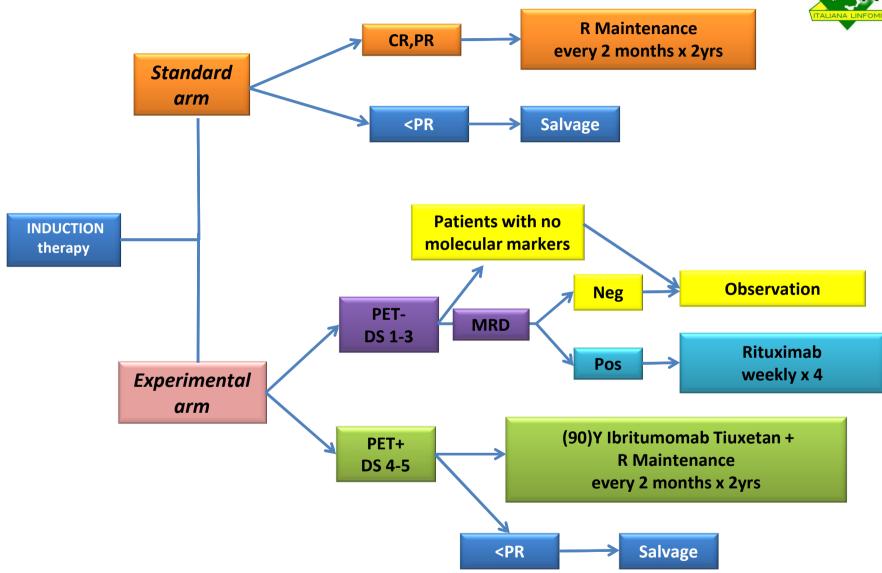




TRIAL DESIGN

Maintenance







FOLL12 STATISTICAL ASSUMPTIONS SAMPLE SIZE

Sample Size $546 + 10\% \text{ dropout}^* = 602 (301 \text{ by arm})$

Expected events 210

* consent retired, histological revision, concomitant neoplasia



Two interim analysis, sequential design O'Brien-Flaming at 40% and 60% of the expected events.

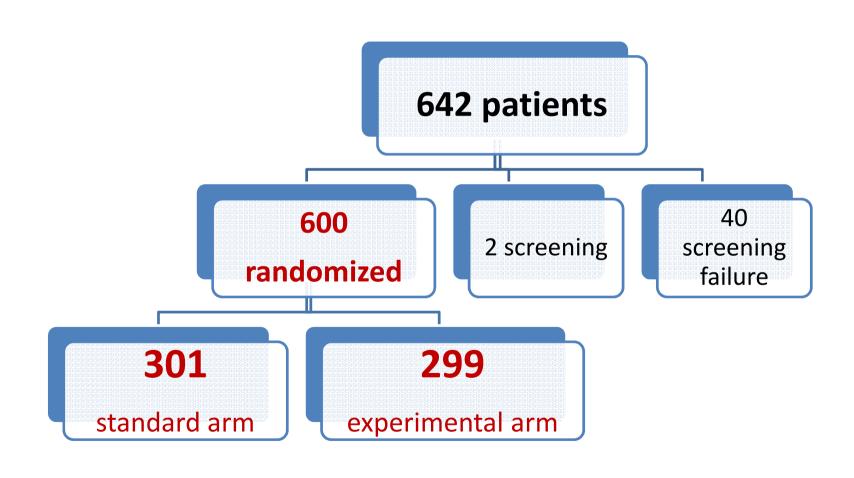


Accrual Follow-up 4 years

3 years from the last accrued

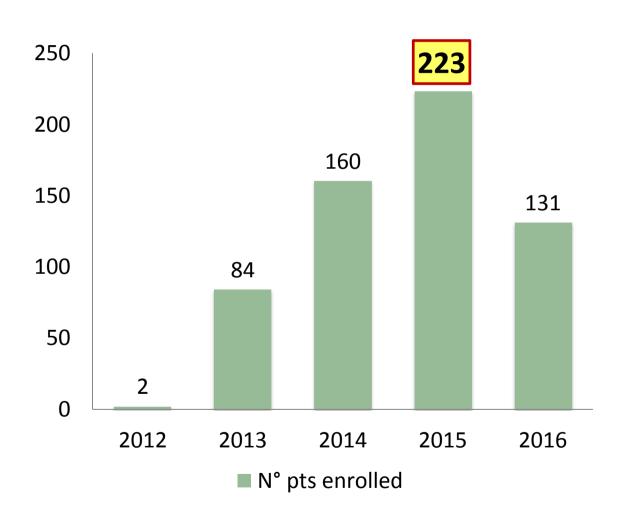


FIL_FOLL12 ACCRUAL 15/09/16



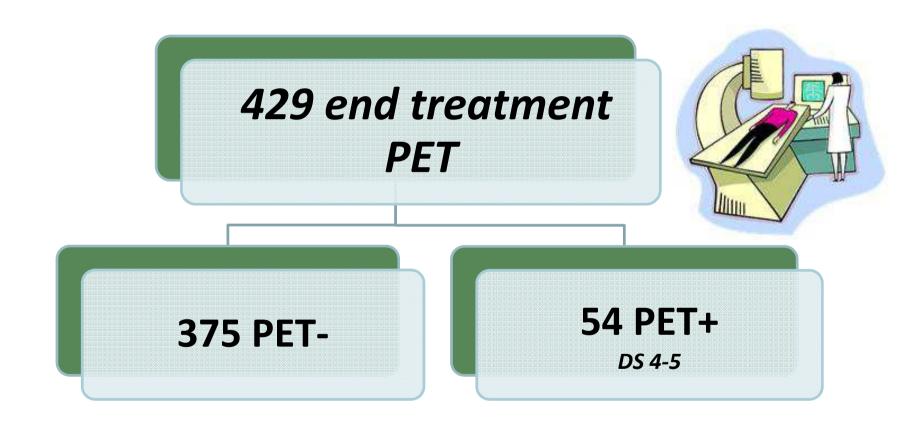


ACCRUAL BY YEAR (UPDATED 15/09/2016)





PET REVIEW





AMENDMENT....WHY?

- **1.** In the first 300 cases the percentage of PET + is around 13-14%, so it is reasonable to think that the PFS of the experimental arm can not be greater than that of the standard arm.
- 2. It is very likely, however, that the study can demonstrate unequivocally that the maintenance is not necessary in all patients, and this will determine a definite benefit in terms of reduced toxicity and of "saving" for the National Health System.



AMENDMENT....WHY?

NO
MAINTENANCE
for low risk





LESS TOXICITY



LESS COSTS



AMENDMENT

Phase III study, two arms randomized trial non-inferiority design

Primary end-point: Progression Free Survival (PFS)

Reference: PFS of 70% at 3 years with an inferior margin with HR = 1.31, who correspond at PFS of 63% at 3 years for the reference arm.

Than, if the PFS follow an exponential distribution, it's allowed a difference in PFS at 3 years less or equal -7% and the upper-bound of 95CI, between experimental and reference arm, will be greater of the specified margin of 1.31.



AMENDMENT

Non Inferiority trial

Error type 1 5% one-sided

Power 80%

Accrual 5 years

Follow-up 3 years from the last accrued

Sample Size 770+ 5% dropout* = **810 (405 by arm)**

A total information of 342 failures is planned under H₁, to give 80% power to demonstrate a non-inferiority between the two arms, with a an increased risk less than 1.309 in the PFS failure rate.